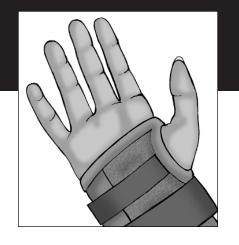
# DeRoyal

# **DeRoyal Wrist Splint**

Single Patient Use Only

Rx Only



### IMPORTANT INFORMATION

Please read all instructions, warnings, and precautions before use.

### INTENDED USE

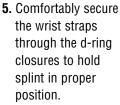
The splint is used for wrist support, Carpal Tunnel Syndrome, tendonitis and sprains and strains of the wrist.

### **PRECAUTIONS**

Consult your clinician immediately if you experience sensation changes, unusual reactions, swelling or increased pain while using this product.

### **DIRECTIONS FOR USE**

- 1. Open all hook-andloop closures, slide hand through the splint sleeve.
- 2. Position splint with palmar side of the splint below the palmar crease. Determine if metal palmar stay offers proper positioning.
- 3. Remove splint if wrist positioning needs to be adjusted. Adjust metal stay for proper positioning and fit. Reinsert in wrist pocket.
- **4.** Reapply splint with palmar side of the splint below the palmar crease.



6. Trim excess strapping where needed.

## **CLEANING** INSTRUCTIONS

Hand wash in cold water using mild detergent.



### Manufacturer

DeRoval 200 DeBusk Lane, Powell, TN 37849 U.S.A. 888.938.7828 865.938.7828

#### Authorized Representative

DeRoval Europe, Ltd. Virginia Road, Kells, County Meath Ireland 353.46.80100

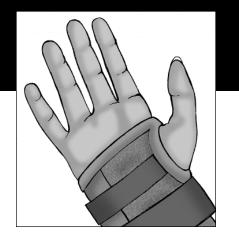
Part #0-871 Revised 3/03 Revision A ©2003 DeRoyal. All Rights Reserved.

# DeRoyal

# **DeRoyal Wrist Splint**

Single Patient Use Only

Rx Only



### IMPORTANT INFORMATION

Please read all instructions, warnings, and precautions before use.

### **INTENDED USE**

The splint is used for wrist support, Carpal Tunnel Syndrome, tendonitis and sprains and strains of the wrist.

### **PRECAUTIONS**

Consult your clinician immediately if you experience sensation changes, unusual reactions, swelling or increased pain while using this product.

### **DIRECTIONS FOR USE**

- 1. Open all hook-andloop closures, slide hand through the splint sleeve.
- 2. Position splint with palmar side of the splint below the palmar crease. Determine if metal palmar stay offers proper positioning.
- 3. Remove splint if wrist positioning needs to be adjusted. Adjust metal stay for proper positioning and fit. Reinsert in wrist pocket.
- **4.** Reapply splint with palmar side of the splint below the palmar crease.

- 5. Comfortably secure the wrist straps through the d-ring closures to hold splint in proper position.
- **6.** Trim excess strapping where needed.

## CLEANING INSTRUCTIONS

Hand wash in cold water using mild detergent.





### Manufacturer

DeRoval 200 DeBusk Lane, Powell, TN 37849 U.S.A. 888.938.7828 865.938.7828

#### Authorized Representative

DeRoval Europe, Ltd. Virginia Road, Kells, County Meath Ireland 353 46 80100

Part #0-871 Revised 3/03 Revision A ©2003 DeRoyal. All Rights Reserved.

